

THE PRODUCT





FIND WHAT YOU NEED

SENATOR

Task Seating	08-29
Multi-Purpose Seating	30-59
Tables	60-75
Desking	76-115
Storage	116-121
Workspaces	122-149
Specialist Products	150-157

Allermuir

Chairs & Stools	160-177
Soft Seating & Sofas	178–191
Tables	192–199
Collections	200-205

Torasen[™]

Task Seating	208-223
Multi-Purpose Seating	224-231
Soft Seating	232-235
Collections	236-239
Desking & Tables	240-247
Storage	248-253

THEY COMPLIMENT EACH OTHER PERFECTLY


WE HAVE THREE PRODUCT **BRANDS**...

01 **SENATOR**

04

Senator designs and manufactures innovative furniture for workspaces.

Task and Multi-purpose seating, desking systems, tables, storage - Senator's wide range of options matches the greater demands of today's workspaces. Senator also offers Settings[™] workspace analysis and planning. The unifying factor is intelligent design, executed by a mix of craft skills and advanced production technology.











02 Allermuir

Allermuir creates contemporary furniture for the leisure and corporate sectors.

Allermuir's creative influence can be seen in public spaces, reception areas, breakout zones, bars, cafes and restaurants all over the world. Frequently collaborating with world-class designers, Allermuir makes sure quality is consistently high by bringing all products to life with its own manufacturing facilities.



03 **Torasen**[®]

Torasen offers simple but very clever, cost conscious furniture.

Product ranges include task seating, multi-purpose seating, reception seating, desking and storage to meet the most challenging budgets and timescales.

SENATOR

Innovation Underpinned By Beauty

The Senator ethos is founded on understanding the workplace in all its variations, and how people use and occupy the space.

To stay ahead of these ever-evolving dynamics, they combine their own knowledge with the insights of workplace consultants, academics and analysts. The results of this approach can be seen in solutions all over the world.

Pages 08 – 29

MULTI-PURPOSE SEATING

Pages 76-115

STORAGE

WORKSPACES

SPECIALIST PRODUCTS

Pages 150 – 157

Contents

TASK SEATING

Pages 30 – 59

TABLES

Pages 60 – 75

DESKING

Pages 116-121

Pages 122 – 149



i-Workchair

THE ART OF MOVEMENT



WRK360FD

4D Arms / Headrest

i-Workchair has the ability to replicate a wide range of movements with ease and comfort. Utilising a new generation of synchronised tilt action, i-Workchair mirrors the body's natural pivot points, providing a seamless transition between upright and reclined postures.

Design by Justus Kolberg



WRK360FD

4D Arms / Headrest

Although we may think we sit still at our desks, we actually move more than we realise. The back of the i-Workchair has the ability to flex and move even when in a locked position, as well as supporting a level of sideways and rotational actions that facilitate good spinal health as we sit and work.





WRK140FD

4D Arms / Black Components

Utilizing a multi layered approach i-Workchair features a 3D perforated cut foam structure encased in two layers of elastomeric knitted fabric. This optimizes comfort while allowing excess heat to vent away from the back muscles, reducing fatigue.

Design by Justus Kolberg



WRK240FD 4D Arms / Graphite Components

As we move our back, our arms move with us and it is this fluid motion that inspired the design of i-Workchair. The chair's central column and arms are joined through an innovative aluminium bridge. This then connects to flexible mounting bushes that allow the back a higher range of flexibility.







EV2640HA

Fully Upholstered / Height Adjustable Arms

With its ergonomically contoured back construction, flexible movement and lumbar adjustment, Evolve offers a level of comfort and support that is unsurpassed.

Design by Paul Brooks

Evolve

TASK SEATING, REINVENTED

EV2740HA

Airflow Back Mesh / Height Adjustable Arms

Evolve incorporates a new advanced synchronised mechanism with enhanced geometry, that ensures the motion of the chair will mirror the natural pivot of the body throughout its range of movement.







OUS740HA

Height Adjustable Arms / Black Components

Designed using flexible, durable and sustainable materials that respond to your movements, Ousby is an organically shaped seating range that provides comfort and support throughout the day, whatever the task.

Design by Senator



OUS740HA

Height Adjustable Arms / Graphite Components

Offering a contoured mesh back, Ousby features an adjustable integrated lumbar as standard. Its multi-functional arms accommodate varied tasks and user preferences. Ousby also features a dynamic synchronised mechanism with quick tension adjustment and back locking in 5 positions.





FLX740HA Height Adjustable Arms

Freeflex provides a clever and adaptable solution to support the user's movements in their working environment. Flexibility is central to the design of Freeflex, giving the user the freedom to make simple adjustments; to their seat height, seat depth and back height to achieve ultimate comfort.


Design by Justus Kolberg

Freeflex

I LIKE THE WAY YOU MOVE

FLX740HA Height Adjustable Arms

In designing Freeflex, special attention was paid to the user's natural pivot points, where they flex and where they don't. This inspired the development of a dynamic weight balancing tilting action along with an articulated flexing back that intuitively encourages movement, while providing proper support in all positions.







Design by Justus Kolberg







CL740HA Height Adjustable Arms / Lumbar

Clipper can be finished in one of six mesh back options, from the traditional neutrals to a palette of vibrant colours. Combined with Black or Light Grey components, an option for a Polished Aluminium base and infinite upholstery choices, Clipper can be customised to suit any style.

Design by Senator

CL740HA

Height Adjustable Arms

The Clipper task chair delivers fantastic comfort with simple elegant styling. However, it is capable of providing a comprehensive suite of adjustments and features a dynamic synchronised tilt action.







ECF740HA Height Adjustable Arms

A minimal masterpiece, combining a clean understated aesthetic design with outstanding functional flexibility. It's stylish, light and built with sustainability in mind, so it makes an impact on any interior without making an unnecessary impact on the environment.

Design by Justus Kolberg



ECF740HA Height Adjustable Arms

You feel at home in an Ecoflex because it's designed to fit around you. You can adjust everything from seat depth to lower back support with simple, intuitive controls. Plus, a rotational four stage travel limiter helps you maintain the open, fluid action of the chair - a feature that has recognised back health benefits.





RAP124G

Medium Back / Four Star Base / Glides

Rapt exudes poise and offers a fresh alternative to the established norms of executive seating. Created for environments where key decisions are made, where success happens and where extraneous distractions need to be eliminated.

Design by Jonathan Prestwich

Rapt

FOCUSED SIMPLICITY



RAP124G Medium Back / Four Star Base / Glides

The elegant and minimalistic design also provides exceptional comfort, featuring generous proportions and an anatomically shaped, cushioned seat and back. The one piece aluminium arm rest with a leather inlay envelops the chair beautifully and creates a strong continuous structure.





RAP125C

Medium Back / Five Star Base / Castors

A mind over matter approach to executive and conference seating, Rapt is a seating solution designed to elevate the atmosphere and empower effortless decision making. Reflective of status, Rapt creates a prestigious presence in a room with an equally lasting impact.

Design by Jonathan Prestwich

Rapt

FOCUSED SIMPLICITY

RAP215C High Back / Five Star Base / Castors

Rapt is an extremely versatile family of chairs, with a choice of back heights, mechanism and bases together with a full range of upholstery options. The reason for so much choice is simple, before pencil reached paper we observed how people sit, reach, move and work to create solutions that responded to how people interact with their environment.





RAPT An elegant and minimalistic design

de la constante

Circo THE ONE AND ONLY



CR4

Five Star Base / Glides

Circo is a functionally simple, light work conference chair for ad hoc touch down working environments. Circo has a permanent floating action and a mesh back that morphs to support the user. These features are suitable for both conference and meeting environments.

CR1

Five Star Base / Castors

With a choice of upholstered or leather finishes plus the option of an integrated tilt action, Circo effortlessly adjusts to the way you work and the environment you work in. It's equally at home with castors or glides and its mesh back is available in a range of contemporary colours to suit your style.



Design by Justus Kolberg





Symmetry CAREFULLY CONSIDERED

SY01

Split Seat and Back

Symmetry offers eco-friendly design and people friendly ergonomics. The shell is linked to the frame with polished aluminium castings and the arm pads are made from a tactile soft material.





SY03

High Back / Mono Shell

Symmetry is a carefully considered design, featuring a range of complementary cantilever chairs that can be coordinated throughout an office environment.



RH901

Medium Back / Cantilever

This design provides the very best in comfort and relaxation. Its curvaceous form and cantilever back make this chair a product of beauty to complement the smartest of interiors.

Design by Paul Brooks

COMPENDIUM





RH900

Medium Back / Five Star Base

Rhapsody, a fully upholstered armchair is an elegant, sumptuous design with flowing lines and contemporary styling.

Ad-Lib ANYTIME, ANYPLACE, ANYWHERE



ADL12A

Ad-Lib Four Leg

The four leg variant of our Ad-Lib multi-purpose seating range is an ideal meeting chair. The option of castors offers a mobile solution and the diversity of finish specification choices gives this chair a truly varied palette.

ADL12AC

Ad-Lib Four Leg / Castors

The four leg variant with castors is seen as a general purpose meeting chair, ideally suited to social, training, team work and conference environments.



Design by PearsonLloyd

Ad-Lib ANYTIME, ANYPLACE, ANYWHERE



ADL8A

Ad-Lib Cantilever / Fully Upholstered

The stacking cantilever variant is seen as a general purpose meeting chair suitable for longer duration meetings. Ideally suited in meeting, team work and conference environments.

ADL1

Ad-Lib Skid

Through the creation of Ad-Lib we have studied the current and developing needs of people and their environments. The result is a highly intelligent structure that provides a vast scope of models and finish options making it easy to specify.



Ad-Lib **ANYTIME, ANYPLACE, ANYWHERE**



ADL14A

Ad-Lib Conference / Plastic Back

The conference version with its four star base is seen as a boardroom or meeting chair. The inclusion of the dynamic yoke incorporates a free floating tilt action and seat height adjustment which enhances the ergonomic performance of this chair.

ADL10A

Ad-Lib LiteWork / Fully Upholstered

Ad-Lib LiteWork multi-purpose chairs have been designed to provide diversity, without compromising on cost, performance or build. With changing work styles today, more and more time is spent away from the traditional desk and as such the role of multipurpose seating has become increasingly important.



Design by PearsonLloyd

Ad-Lib **ANYTIME, ANYPLACE, ANYWHERE**



ADL15D

Ad-Lib Stool / Upholstered Seat

The diversity of finish specification options together with the upholstery options give Ad-Lib a truly varied palette.

ADL5AD

Ad-Lib Stool / Plastic Back

The stool version with its five star base and glides provides a solution for ad hoc touch down working environments, as well as team based project meeting and media presentation areas.



COMPENDIUM

Ad-Lib Work Lounge



WORK, REST, PLAY

ADLWL03

Ad-Lib Work Lounge / Headrest / Castors

Ad-Lib Work Lounge has been developed as a unique solution to enable movement, flexibility and teamwork, breaking away from the static environments of traditional work settings. Described as a 'mobile soft seat', it is designed for collaborative work spaces, enabling the user to move location easily. Writing tablet is optional.

ADLWL02

Ad-Lib Work Lounge / Glides

When creating Work Lounge, PearsonLloyd evolved the design, introducing a new construction methodology that has significantly reduced the use of PU foams. This has resulted in a light environmental footprint for this type of product.



Design by PearsonLloyd

Ad-Lib Scholar IN A CLASS OF ITS OWN



ADLED1

Ad-Lib Scholar / Castors

Offering functional versatility, the Ad-Lib Scholar can come in a range of solutions, featured with and without arms, the perfect partner for changing environments.

ADLED6A

Ad-Lib Scholar / Castors

The addition of the Scholar version to the Ad-Lib family recognises the changing nature of learning environments. The orbital foldaway tablet is a key element of this flexibility whilst the under seat storage tray and drink holder complete the holistic solution.



Trillipse THE TRUE ORIGINAL



T117A

Trillipse Motion

Trillipse includes a host of options to enhance its versatility. The Motion model adds castors to the base frame, making the chair ideally suited to the educational sector and training rooms.

T105A

Trillipse Cantilever

The Cantilever version of Trillipse further enhances the range and delivers fantastic comfort thanks to its triliptical cantilever frame.

Design by Paul Brooks

Trillipse THE TRUE ORIGINAL



T114A

Trillipse Four Leg

Trillipse is the original multi-purpose chair family. It is the scale, comfort and uncompromising build quality that has ensured the continued success of this range. The four leg variant was developed as a general purpose meeting chair.

T104A

Trillipse Four Leg

Trillipse is the original multi-purpose chair family. It is the scale, comfort and uncompromising build quality that has ensured the continued success of this range. The four leg variant was developed as a general purpose meeting chair.







Zenith **ELEMENTARY**



ZE2A

Fully Upholstered / Oak Veneer arms

Superbly crisp and refined, Zenith is a meeting and conference chair design with the best in comfort and flexibility. Essentially it is a four legged stacking chair designed with multiple arm and backrest material configurations. Oak Veneer arms are optional.

ZE1A

Plastic Back / With Arms

With a design that is so fundamentally simple it is the meticulous attention to detail that sets Zenith apart. The strict formality of its angular styling belie the inherent comfort it delivers.



Design by Martin Ballendat



Elios **HIDDEN DEPTHS**

HD405A

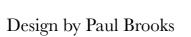
Wire Skid Frame / Arms

Elios is a range of slender and versatile chairs that are equally at home in meeting rooms, seminar and conference facilities, training rooms or restaurants.



Wire Skid Frame

Elios is a high density stacking chair that fits comfortably through a standard doorway with up to 40 non-upholstered chairs on a trolley and 12 freestanding. This steel wire framed chair is available with or without arms.









Jonny **HERE'S JONNY**

JNY01A

Four leg Chair / Arms


An ideal seating solution for both corporate and education environments, Jonny is an inspiring multipurpose family that provides exceptional comfort through a sophisticated minimalist aesthetic and generous sit.

JNY01 Four Leg / Glides

A simple, cost effective and well-engineered stacking chair solution, Jonny encourages collaboration through its responsive, open design that supports a multitude of postures and environments. Jonny promotes natural movement allowing the user the ability to interact and focus on the task in hand.

Design by Senator











IT JUST GOT BETTER

Created with collaboration and versatility in mind, the Ad-Lib Table collection designed by PearsonLloyd, now offers an even wider range of finishes and configurations.

Designed to support small impromptu gatherings or larger group meetings, power, HDMI and powered USB outlets are conveniently located under the desk surface and accessed through an easily removable polished acrylic cable access tray.

The tables also now feature an innovative tech knit sock that acts as cable management.



Ad-Lib Tables

Looking at how people work, the Ad-Lib range has evolved and now offers new top shapes and sizes. With technology at the forefront of the design; power, AV and USB outlets are conveniently located and accessed through an easily removable cable access tray.




EXAMPLE CONFIGURATION

When working in collaboration, it is often necessary for conversations to take place away from the desk. Small but dedicated areas like this provide an informal space for short meetings, making efficient use of a space.

EXAMPLE CONFIGURATION

The nature of the space drives its use. A formal meeting area will encourage more structured presentations, a larger meeting space with integrated power enables participants to charge devices and interact throughout.









TABLES



Ad-Lib Tables

Ad-Lib Work Lounge tables are the latest addition to the Ad-Lib range, created using softer lines to enhance visual communication and remove the barriers to workflow.



EXAMPLE CONFIGURATION


Simple details can greatly influence the tone of a meeting. Subtle curves in a table can add informality to put people at ease. A central column eases leg comfort and easy access to power minimises disruptions.

EXAMPLE CONFIGURATION

The right mixture of resources can create a communal space ideal for brainstorming or quick fire sharing of thoughts. This zone makes it easy to jot down and share ideas between colleagues.







Pivot

Pivot tables actively adapt and change with the needs of today's training, meeting and conference environments. Pivot tables allow for individual use, small groups and can be reconfigured easily with its one touch release mechanism, into larger more diverse configurations and function layouts.

EXAMPLE CONFIGURATION

The U shape setup is well suited to training environments as it creates a relaxed space that allows the presenter to engage with the audience.



EXAMPLE CONFIGURATION

In a learning setting the focus is almost always on the presenter, usually with little interaction required. This space should be suitably comfortable for reasonable periods of time to keep the audience engaged.



Axis

Axis is an innovative and functional table system. Designed around a patented hinge, the table frame folds within its own length for ease of reconfiguration, storage and transportation.



EXAMPLE CONFIGURATION

Conference rooms and meeting rooms need not be traditional in layout. By changing the angles of a meeting table, you can improve the visual lines of communication to improve collaboration.

EXAMPLE CONFIGURATION

This is the traditional layout for learning and training environments, where the focus is on the presenter and not the other members in the audience. Work surfaces should be generous enough to support more than one device.





Chameleon

Chameleon is a simple but elegant table system. The uncluttered detailing allows the tables to be used either individually or arranged to suit a wide range of different spatial and functional requirements.

EXAMPLE CONFIGURATION

A U configuration shape setup is well suited to training environments as it creates a relaxed space that allows the presenter to engage with the audience.

EXAMPLE CONFIGURATION

A formal layout sets the tone of a meeting. One person leads and invites others to comment. Multimedia and white boards can be close at hand for professional and engaging presentations.



Play

The Play meeting table has an elegant poise with its slimline leg and oversized levelling adjuster. Its visual lightness masks the table's strength.





EXAMPLE CONFIGURATION

When working in collaboration, it is often necessary for conversations to take place away from the desk. Small but dedicated areas like this provide an informal space for short meetings, making efficient use of a space.

EXAMPLE CONFIGURATION

The right mixture of resources can create a communal space ideal for brainstorming or quick fire sharing of thoughts. This zone makes it easy to jot down and share ideas between colleagues.









BRINGING WORK, HOME

As we continually move towards the desire for a more domestic working environment, Pailo provides a softer approach to the more formal bench desking systems that explores new ways to introduce fabric into the workplace. The range incorporates single and back to back desks as well as multiple project tables to suit both formal and informal working styles.

For keeping personal belongings off the floor and close to hand, Pailo includes the optional addition of a suspended wire caddy, providing an easily accessible space with multiple shelves. Pailo's cloud screens create a place to pin ideas or notes to remember, mounting directly to the understructure of the desk to give the illusion that they are free floating.



Pailo

Pailo provides a softer approach to the more formal bench desking systems that explores new ways to introduce fabric into the workplace. The range incorporates single and back to back desks as well as multiple project tables to suit both formal and informal working styles.




EXAMPLE CONFIGURATION

For keeping personal belongings off the floor and close to hand, Pailo includes the optional addition of a suspended wire caddy, providing an easily accessible space with multiple shelves.

EXAMPLE CONFIGURATION

Pailo's cloud screens create a place to pin ideas or notes to remember, mounting directly to the understructure of the desk to give the illusion that they are free floating.







Orb

Orb allows instant ad-hoc configurations between co-workers that can often prove the most insightful. Creating a structure to a space that fosters a fluid working style and an environment that encourages movement and interaction is fundamentally important.



EXAMPLE CONFIGURATION

This is an alternative variation of a four person desk system for employees that will be based at the desk around 8 hours a day. A change in desk shape can help make the space more visually interesting.


EXAMPLE CONFIGURATION


Areas that support solo and team working often benefit from a breakout space close to hand. Encouraging a change of posture when working has been known to improve productivity and help with focus.













that improves productivity and facilitates

components, allowing for the integration of meeting spaces.

The range incorporates two leg styles and the to integrated cable management.

Chemistry

The Chemistry range of workstations have been developed for modern working and learning environments. Chemistry creates a stylish yet flexible solution which improves productivity and facilitates diversity for individuals and teams.



EXAMPLE CONFIGURATION

This two person bank of desks is an ideal supervisory workspace for an open plan office or library. Set away from the main clusters with plenty of personal storage for filing and screens for focus.

EXAMPLE CONFIGURATION

Private offices can also be flexible spaces, the addition of a seating area allows quick meetings to take place if required. In the absence of the occupant another manager may make use of the space.





Chemistry

Chemistry Meeting Tables share the same frame as Chemistry Workstations for a consistent design aesthetic. Options for in desk power and cable management provide practical features.


EXAMPLE CONFIGURATION

In touch down areas, communal storage can be used as a place to hold personal belongings temporarily as well as resources that are less frequently accessed.

EXAMPLE CONFIGURATION

A flexible space that supports all types of nomadic workers, this split workstation allows users to either work from a laptop or log on and connect through a fixed computer.








..... No. 3.0 Contraction of the ÷







REACHING NEW HEIGHTS

Height adjustable desks have been widely recognised as an aid to employee wellbeing and productivity. Chemistry workstations designed to fully interact with the user, whether that be seated or standing, height adjustable desks permit the user to quickly set their optimum working height by means of a manual adjustment or responsive push button electronic mechanism.



Chemistry

Chemistry features a back to back height adjustable bench leg option that allows the user to quickly set their optimum working height by means of a responsive manual adjustment or via a push button electronic mechanism.


EXAMPLE CONFIGURATION

Height adjustable desking can be beneficial as studies have shown a change in posture can aid concentration. Pull out storage can also offer additional privacy in an area like this.

EXAMPLE CONFIGURATION

Height adjustable workstations create an area that supports laptop users and can be easily adjusted to suit individual preferences, ideal for those using the space for a short period of time.





Chemistry

Chemistry incorporates a height adjustable workstation solution allowing the user the option to vary their posture and stand whilst working.




EXAMPLE CONFIGURATION


Single height adjustable desks can create inline set ups, where space requirements may be narrow or limited.



A combination of height adjustable desking and meeting tables is an ideal set-up for open spaces, where a range of postural requirements need to be catered for.







DESKING





UNDER COVER

A complement to Chemistry desking, Canopy's fabric covered panels with optional tech knit pockets can be used to pin and store inspirational materials. A magnetic dry wipe board both inside and outside makes clever use of the space.

Chemistry Canopy encourages and supports both times of concentration and of private conversation. Great consideration was given to the acoustic properties of Canopy, offered in a selection of acoustically tested fabrics to assist with the levels of reverberation. Ensuring noise levels are minimised for both an individual sitting alone, or for a colleague of co-worker to work alongside during ad-hoc meetings, without distraction to others.



Crossover

Crossover is based around a pair of horizontal beams which provide a robust structure and a continuous fixing method for all furniture elements. Legs, screens, wire management, work surfaces and accessories can be attached at any point along the beams regardless of desk module.



Private offices can also be flexible spaces, the addition of a desk return allows quick meetings to take place if required. In the absence of the occupant another manager may make use of the space.


EXAMPLE CONFIGURATION

A six person cluster with some personal storage is one of the most typical set ups found in open plan offices. With only a small amount of screening there is not too much division between colleagues, encouraging some social interaction.





DESKING



Core

Core is a versatile desk system with a fresh, clean aesthetic based around a horizontal beam construction, which provides structure and rigidity and allows for the fixing of the various system elements. The flexibility designed into the system allows Core to provide a comprehensive range of different applications.




EXAMPLE CONFIGURATION

This two person bank of desks is an ideal supervisory workspace for an open plan office. Set away from the main clusters with personal storage for filing of confidential information and screens for focus.

EXAMPLE CONFIGURATION

A four person cluster with some personal storage is often found in open plan working environments. Screening helps to manage acoustics without disrupting communication and collaboration.











Jigsaw

Jigsaw is designed to provide a truly flexible cost effective solution for any office application or task. Key to the system is the rigid beam which allows almost limitless shared configurations and extremely simple installation.


EXAMPLE CONFIGURATION

This two person bank of desks is an ideal supervisory workspace for an open plan office. Set away from the main clusters with personal storage for filing of confidential information and screens for focus.

EXAMPLE CONFIGURATION

This three person configuration provides an alternative and interesting layout for employees based at a desk for long periods of time. The use of screens and personal storage creates individual 'me' space.







Storage


Storage has become more than just a place to store paperwork or keep personal effects, it has become a method of creating division within a space. Developed in a different way to the traditional filing systems, our storage collection responds to the changing requirements of storage systems and privacy needs.


EXAMPLE CONFIGURATION

The printer area is an essential part of the office that can often cause distraction. By creating a central hub it gives a cleaner aesthetic to the office that can also act as an acoustic aid. By adding a shared work table and storage for resources, the area has become more functional.

EXAMPLE CONFIGURATION

The back of storage in communal areas should not be overlooked, it divides the space well and by adding fabric or whiteboard panels it can be used be in meetings or for pinning ideas up.





Storage

Senator Storage supports a wide range of resources that is complementary to the design of any space. Open shelves, flipper units, pull-out towers and filing cabinets are just a few products in a vast selection of units available that vary in size and function.

EXAMPLE CONFIGURATION

A storage wall is a good way to partition the space in reception and waiting areas, the display or library area can be used to decorate the space and the shared storage can be easily accessed.

EXAMPLE CONFIGURATION

In hot desking areas, communal storage can be used as a place to hold personal belongings temporarily as well as resources that are less frequently accessed.



Storage & Screens

With a variety of sizes, product options and finishes available, Universal Storage is a perfect complement to our full range of workplace solutions. Screens can be freestanding or mounted to workstations to enable personal privacy.

EXAMPLE CONFIGURATION

Pull out storage is a good way to stow away personal items conveniently as well as for keeping reference material close by and off the desk area. When pulled out this storage can also provide a screening function.



EXAMPLE CONFIGURATION

Sliding door storage is often used if a business is paper heavy and requires more files than would be possible in a pedestal to be kept close to hand for reference purposes.







Mote

Mote has been designed to provide a holistic solution when designing dynamic environments. Created as a complete lounge seating range, no detail is an afterthought, with every inch having been given careful consideration to eliminate dead space.




MOTE SHARE

Mote's holistic approach to designing dynamic environments lends itself perfectly to creating a space to share ideas and source new ones. This configuration, along with its acoustic properties offers an informal classroom, meeting or presenting space that's protected from the surrounding space.

EXAMPLE CONFIGURATION

The Mote Sofa Systems offer the perfect space to break away from the office, host guests in an informal setting or offer an informal work space. In offices with space considerations, additional, power connected work stations can be installed at the back, making furniture work harder and smarter for demanding environments.







Mote Storage

Mote storage has been designed to complement the full range of Mote seating. Featuring a contemporary silhouette, Mote storage comes in three heights that share a common design language, ideal for meeting rooms and collaborative environments.




VERSION 1

Mote storage has been designed to complement the full range of Mote seating. Featuring a contemporary silhouette, Mote storage comes in three heights that share a common design language, ideal for meeting rooms and collaborative environments.

VERSION 2

Low Board storage is ideal for positioning beneath a large screen; Sideboards and High boards are a beautiful accompaniment to any meeting room and all can effortlessly house a number of multimedia devices.





Pods nestle and tessellate to maximize available space, allowing the creation of a community of environments and destinations.





SOLO

Solo provides a solution for short term desk based environments, be it for individual focused work away from the general workstation environment or as a temporary location for a non desk based employee.

Solo incorporates a switchable task light, desktop power and vertical cable management. The increased height delivers both additional visual and acoustic privacy. The 1800 high Pods come with lights as standard.

SOLO PLUS

Solo Plus builds upon the functionality of the Solo but with a larger footprint and wider work surface. Solo Plus incorporates a switchable task light, desktop power and vertical cable management

The increased height delivers both additional visual and acoustic privacy.



DUO

Most impromptu meetings within the office environment will tend to be within small groups, at workstations which disrupt colleagues. Formal meeting spaces tend to be for larger groups, so using these is inefficient.

Duo provides a location for ad-hoc, face to face meetings and its compact footprint allows it to be collocated within workstation environments. Duo incorporates a table top power solution and vertical cable management.



QUAD

Providing a compact stand alone meeting solution for up to four people, its footprint easily allows the Quad to be positioned strategically. It can be placed amongst workspaces individually, in clusters as a meeting place or as a booth seating solution.

Quad incorporates bench seating along its sides and a stand alone table.



Pods are ideal for either an individual within a desk based environment looking for a space to focus or for teams to gather for impromptu meetings.



TEAM WORK

Team Work provides, as its name suggests, a structure for teams to work together. Its footprint allows for up to six people to be accommodated. Team Work does not include any internal furnishings but can encapsulate freestanding furniture solutions providing privacy to that setting. This approach makes the Team Work Pod perhaps the most flexible within the range. As video conferencing and sharing of information on large format screens, by multiple users, becomes more commonplace in the office, Team Work is also available with a support panel upon which to mount a screen.



TEAM MEETING


Creating informal environments for team meetings where groups of up to ten can meet to talk and share, for the morning briefing, the quick brainstorm or the afternoon coffee. The bench seating solution and small freestanding central table support a concept of quick discussion and resolution.





TEAM RESOURCE

Within open plan office environments it is more common today for employees to share resources like printers, scanners and facsimile machines. Aside from the general ambient noise of an office it is generally accepted that it is these kind of devices whirring into life that provide much of the acoustic and visual distraction of colleagues utilising them. Team Resource provides a centralised location for these shared resources along with storage for consumables such as paper, cartridges and waste solutions including recycling stations all within the acoustic shadow of the Pod system.



Looking at the changes we see happening in the workplace, the responses to the research we have conducted and client led specials we have developed in recent years has provided inspiration for the development of a new family of Pods.



SOLO ABODE

A new simpler rectilinear shape that incorporates a larger 1400mm wide x 800mm deep work surface with full under-top cable management. the top incorporates a scallop to allow for a monitor arm and desk top power.



SOLO ABODE+

The increased size incorporates a 1650mm wide x 800mm deep work surface. The entrance is sufficient to provide DDA (wheelchair). Available with a fixed desktop or height adjustable crank desk.



DUO ABODE

The development of a new 'T' junction panel allows two Solo Abode's to be configured as one unit, saving space and cost.

QUAD ABODE

To bring four Abodes together we have developed a new centre '+' panel. This allows the user to deploy four Abodes in a similar space to a four man bench, whilst the sharing of panels provides a significant cost benefit.

This new family of Pods has been developed to respond to what people tell us they want, to facilitate how people want and need to work; to focus as individuals or in group spaces. The enhanced work surface size allows fixed pc's to be used and complies with legislation for use as a primary workspace. The ability to deploy multi-person configurations that share panels provides significant benefits both in terms of space utilisation but also the cost.



ENCLAVES WINDMILL

To allow multiple Enclaves to be deployed in an open plan environment we offer two standard four person configurations. They offer significant benefits in terms of their space utilisation and per head cost.



ENCLAVES 4 BACK TO BACK


The Back to Back variation of the Enclave Pods create individual private spaces for working without the need for additional infrastructure in open plan environments. The upholstered panelling can offer acoustic benefits as well softening the visual landscape of the space.



TEAM SPACES

The new panel configurations allow us to create a double meeting space that optimizes the interior space available to accommodate a variety of furniture solutions. This Pod also works effectively as a space divider that an be deployed without impacting on any building M&E services.






RESOURCE CORRALS

A solution for hiding away, the printer, coat racks, recycling storage, vending machine etc.





creating privacy and collaboration spaces within work environments. They are designed as freestanding units and feature a structural framework with a demountable panel system so they are simple to install and reconfigure as needs change within an organisation.

In addition to the standard configurations the CellPod system can be designed and manufactured to your own specification providing unrivalled solutions for individuals to work in privacy and isolation through to comprehensive meeting room environments.





CellPod provides an excellent solution when creating privacy and collaboration spaces within work environments. They are designed as freestanding units and feature a structural framework with a demountable panel system, so they are simple to install and reconfigure as needs change within an organisation.






CellPod

Vee

With its simplistic, inviting form, complimented by full, sound absorbing upholstery, as well as integrated power and under seat storage, Vee is ideally suited for quick touchdowns or a place to re-charge. Winner of the IDA RED Award, designed by Q Design is a perfect solution that allows individuality and collaboration to happily co-exist.



SOLO

Each configuration is designed with you and your space in mind. The flexibility of the design and the space available. The Solo offers a space to reflect and recharge, with the opportunity to easily share and collaborate, in a quiet, relaxed space.

SOLO DIVIDE

A configuration that not only offers a private, yet collaborative space to work. The 'S' Style shape, with a mix of Left and Right handed single units, can also provide a natural acoustic barrier and separation across any open Office landscape.





Talon Tables

Talon is a stunning collection of versatile laptop and occasional tables designed to accompany soft seating in lounge or breakout areas. The innovative delta shaped laptop table can be used alone or clustered together for ad-hoc collaborative working. High and low occasional tables in a variety of complementary shapes and finishes complete the range.




TALON DUO

In today's demanding office environments, movable work spaces are key. The Talon Duo provides a large enough space, that nestles perfectly in to any setting, offering remote and moveable work stations, quickly and easily.

TALON SOLO

The elegant and sophisticated Talon Solo, provides a quick, easy and beautiful solution to moveable work station solutions, not only that, the Talon lends itself perfectly to Reception, Welcome Spaces and Hospitality Settings perfectly.





Revelation Tables

Senator's collection of Education Tables were designed with versatility in mind. The variety of shapes and sizes were created to support the different learning requirements found in educational and training environments.

EXAMPLE CONFIGURATION

With such a wide scope of configurations available including crown theatre, trapezoidal, multiple clusters, plectrum and rectangular to name a few, there is something to fit every space.





After looking at how people work, communicate and interact in learning environments, this table collection was designed with a unique range of top shapes and sizes to create dynamic spaces.





EXAMPLE CONFIGURATION

The re-configurability encourages the simple transition between and creation of classroom, discussion and group work spaces. Tables can be specified with adjustable feet or castors for additional manoeuvrability.

Hub

Designed to be a destination in open spaces, the unique curved structure of Hub creates a point of visual interest within the landscape. Naturally simplistic in its form, Hub is constructed of a three piece structure that fits together to create a singular fluid arch.



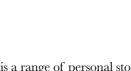
EXAMPLE CONFIGURATION

Hub is a unique fully upholstered meeting pod. Available as a two seat, or as a four seat module, both come with integral LED down lighting.

EXAMPLE CONFIGURATION

Lights are operated via an infrared switch for ease of use which is located in the roof. Complementary to any space, Hub can be upholstered in a wide range of fabrics and is available in one or a two tone colour finish.





Locked is a range of personal storage lockers designed for modern ways of working. Door configurations are available from two doors up to eight doors and units. Each door is supplied with 170 degree exposed knuckle hinges for ease of access and are secured with a key lock, and name card holders are fitted as standard. Other lock and locker identification methods are available.



Locked

Dine / Pinnacle

Dine is a range of standalone rectangular tables and benches available in a variety of sizes and finishes designed for dining, breakout or meeting areas.



PANEL Where traditional benches meet contemporary design. The Panel Bench offers a standalone rectangular benching system, perfectly created for

dining, break out or meeting areas.



MITRE Compact and well-constructed, Mitre

is perfect for Breakout, Dining, Meeting or Informal Areas where space is a consideration. It's neat design, adds the opportunity to store away the seats when the Bench isn't being used.




DINE STEEL

The Dine Steel is a range of rectangular tables and bench systems that can be made bespoke to fit any environment. The exposed steel edge, gives the system a unique aesthetic and can be finished to compliment any surrounding.



PINNACLE

The A-Frame, angular exposed Steel Frame work, offers a beautiful design feature with both function and form. Pinnacle offers a multi-functional space that can fit in any Office, Dining, Break Out or Meeting Space.



Media Table

The AV Media Table has been developed to facilitate collaborative working environments using laptops, tablets and smart phones, with accessible power via a flip top unit in the desk panel. Available in two heights and a range of finish options.





Allermuir Allermuir designs contemporary furniture that <u>defies</u> expectations.



Soft Seating & Sofas

Collections

Chairs & Stools

Pages 160 - 177

Pages 178 - 191

Tables

Pages 192 - 199

Pages 200 - 205

Chairs









Quincy

Quincy is a modern dining or meeting chair with an elegant, paired down construction comprising of a seamless polyurethane shell and four solid hardwood legs, poised on nylon glides.

Casper

The classic Casper This innovative , design has been and dynamic evolved to include a new palette of contemporary colours, whilst maintaining the juxtaposition of a high gloss exterior and matt interior. The shell colour continues through to Casper's legs for a tone on tone effect.



Tonina

Kojak utilises a moulded one-piece chair delivers a polyurethane seat contemporary design shell that appears to that has a multitude of seamlessly blend into possible applications the tubular Steel legs across a variety of that carry it. marketplaces. Tonina Kojak is a striking delivers a flawless collection with product with fantastic universal appeal strength, which is offering comfort and suitable for use both contemporary style. indoors and outdoors.

Kojak



Soul

The design seeks to embrace the technological possibilities of structural injection moulded plastics to reinvent the ubiquitous steel cantilever chair. The concept delivers a flexing organic form that provides true ergonomic comfort and support to its user.





Chairs









Jaicer

When designing Jaicer, we Born out of a desire to set out to create a simply beautiful chair that was constructed entirely from wood. Jaicer has been created to work across a multitude of environments; be it for ad hoc use in a contemporary workplace, or as an elegant statement in a meeting room or café.

Nuno

strength.

approach a traditional design typology, this multi-Clever because each item purpose stacking chair's can stack, be it a chair, defining characteristic is armchair or stool. Simple the use of the lamination construction tubular steel itself as a structural frames and pressed ply seats with their unique component, whereby the leg frame and the character give Scoop a seat are integrated and freshness over and above existing mono shell designs interdependent providing on the market.

Scoop




Curve

uncompromising on style and function. This stacking chair and stool have a slender chrome wire frame that complements the elegant, balanced ply form, available in both side chair and armchair versions with the additional option of a high stool.

Visually minimal, Scoop is Curve offers a high level of Axyl is a seating collection simple, compact and clever. Comfort and shape, whilst offering a sophisticated combination of recognisable elements. Comprising of an arm chair and stool, Axyl utilises a strong geometric design language that is entirely original yet draws on familiar references to create a range of highly functional seating.









Chairs







3. CRD01



Phoulds

Elegance, poise and comfort were the words that guided the development of Phoulds. A meticulous joining of two pressed plywood shells create the chair's structure which is lined with a distinctive six panel upholstery style.

Tommo

The contemporary and intelligent design of the Tommo range places it easily in a host of spaces. The fully upholstered chair features slender upholstery styling and twin stitch seam detail, complemented by an elegant skid base.



Cardita is inspired by the beautiful leather seats found in luxury vintage cars. A simple yet intelligent frame is complemented by classic upholstery detailing which

not only exudes opulence,

but is also exceptionally

comfortable.

Mollie

Our new variants of this popular chair retain the classic silhouette of the original design whilst featuring a deeper, fuller back support and a slightly more generous seat width. A luxurious and satisfying design, Mollie is suited to hotel and restaurant dining, bars or corporate environments.


6. FMG102

5-star bases.

comfort.

Famiglia

The Famiglia seating family includes a collection of low, mid, high back and lounge chairs that between them offer a choice of metal or wooden legs and The range shares a soft geometric styling that although contemporary in appearance, also invites











Casper

The classic Casper design has been evolved to include a new palette of contemporary colours, whilst maintaining the juxtaposition of a high gloss exterior and matt interior. The shell colour continues through to Casper's legs for a tone on tone effect.

JoJo

Axyl is a seating JoJo is an elegant and curvaceous stool seat created from 3D veneered plywood or PU to provide one of recognisable the most comfortable stool seat shapes. JoJo's two frame styles complement the seat design.

Axyl



collection offering a sophisticated combination of elements. Comprising of an arm chair and stool, Axyl utilises a strong geometric design language that is entirely original offering comfort and yet draws on familiar contemporary style. references to create a range of highly functional seating.



Scoop

The design of Kojak Visually minimal, Scoop is simple, utilises a moulded one piece polyurethane compact and clever. seat shell that The stools can neatly appears to seamlessly stack together for blend into the tubular easy storage or Steel legs that carry it. transportation making it perfect for transient Kojak is a striking spaces. collection with universal appeal

Curve offers a high

Curve

level of comfort and shape, whilst uncompromising on style and function. This stool has a slender chrome wire frame that complements the elegant, balanced ply form.







Jaicer

When designing Jaicer, we set out to create a simply beautiful chair that was constructed entirely from wood. Jaicer has been created to work across a multitude of environments; be it for ad hoc use in a contemporary workplace, in a café or a refreshment area.

Tommo

The contemporary and intelligent design of the Tommo range places it easily in a host of spaces within corporate and hospitality environments. The fully upholstered support and a slightly more chair features slender upholstery styling and twin stitch seam detail, complemented by a light and elegant tubular skid base.

Mollie

Our new variants of this popular chair retain the classic silhouette of the original design whilst featuring a deeper, fuller back generous seat width.


A luxurious and satisfying design, Mollie is suited to dining areas or café style environments.

Cardita by Martin Ballendat is inspired by the beautiful leather seats found in luxury vintage cars. A simple yet intelligent frame is complemented by classic upholstery detailing which not only exudes opulence, but is also exceptionally comfortable.





Cardita









Qu

Qu is a simple yet elegant piece which is lightweight and manoeuvrable. This fully upholstered stool features distinctive styling that enhances the visual interest and versatility of the product. Qu can be used in every conceivable environment including a contemporary workplace or atrium.

Famiglia

The Famiglia seating family includes a collection of low, mid, high back and lounge chairs that between them offer a choice of metal or wooden legs and 5-star bases.

The range shares a soft geometric styling that although contemporary in appearance, also invites comfort.

4.A620/A621

Pause

Pause is a contemporary modular seating system which works as individual pieces or in modular layouts to create waiting, working or relaxing environments. The range's versatility lends itself to a host of applications across corporate or hospitality environments.

Pebble

Pebble is a superb seating option for informal meeting spaces or corporate breakout areas. This comfortable design allows creativity with colour and shape as they can be nested together to create infinite combinations.








Mozaik


The Mozaik seating family is made up of three principal shapes. A small soft square stool and soft level soft rectangular unit. All units rectangular bench available in two begin with the same minimalist heights and a large low soft square stool.

The two heights of upholstered unit allow for different seating styles that in turn facilitate different patterns of behaviour, function and . interaction.

Mozaik Storage

steel frame with a fixed shelf both top and bottom. The central shelves of the high units can be removed to house tall items such as plants or vases. The low level unit makes an ideal occasional table for refreshments, books and magazines.





Soft Seating





Soft Seating



178





Lola

Lola is a seductive, curving and shapely, yet strong and dependable collection. Providing excellent comfort, Lola is perfect for stunning reception areas or for creating relaxing spaces in corporate lounges or breakout areas.

Open

Open is an elegant and relatively compact contemporary range of soft seating, comprising of a lounge chair with or without a headrest, footstool and a large two seat sofa. The moulded seat shells and cushions with bull nosed edge profile and tailored upholstery.

Conic

Conic by PearsonLloyd is a refreshing, eye-catching and exciting take on various conical forms used in both contemporary and previously explored areas of soft seating over the decades. Conic's shape and form provide excellent and inviting levels of comfort with an almost domestic appeal.



The Famiglia seating family includes a collection of low, mid, high back and lounge chairs that between them offer a choice of metal or wooden legs and 5-star bases. The range shares a soft geometric styling that although contemporary in appearance, also invites comfort.



180

Soft Seating





1. JNX01

2. HNG102



Fifty Series

5. OCT01

references to midcentury design, Fifty Series offers a classically shaped and proportioned collection of soft seating. The meticulous attention to detail, traditional construction and tailored upholstery deliver a truly stunning result.

Soft Seating







3. BN1



4. OTT01

182

Mimosa

Mimosa is a fantastically comfortable lounge chair. Inspired by retro midcentury design, the quilted seat contrasts the formality of the structural column base.



that enhances its visual

elegance.

5. SHL02

Venus is a versatile, compact tub chair providing excellent comfort for informal and formal meeting, conference and dining applications. Practical features have been worked into the design with flowing lines and a refreshing profile

Bison

Bison designed by Simon Pengelly is a stylish and distinctive tub chair with characterful broad shoulders and a compact footprint. A slightly higher seat and flat plane make it a comfortable meeting chair or lounge chair.


Ottens

a generously proportioned, fantastically comfortable lounge chair. Constructed using a traditional carcass that incorporates a webbed seat support, Ottens has a gentle rocking base and super soft upholstery for ultimate comfort.

6. SHL01

The Ottens rocking chair is The Sholes multi-purpose chair has been designed specifically to support Its generous proportions and wrap around back , whichever position you take. Optional extras include a bag hook and cup holder.

Sholes





Henge

Jinx is a

Jinx

interpretation of contemporary range of organically shaped soft seating that revolutionises a low sit, capturing the epitome of comfort that is suitable that allows endless for a wealth of configurations for any environments. space.

Henge is a modern With distinct the classic club and tuxedo lounge chair, a hybrid of organic yet tailored shapes, with a wedge shaped seat







Dandy

As its name suggests, Dandy is a range which offers a depth of quality that cannot be imitated. The family includes a sofa and armchair that share the same simple proportions and deep level comfort.

Octo

This elegant low back design incorporates sofas, modular elements, armchairs and benches with a complementary deep edge coffee table. The finesse of Octo's upholstery detailing, generous proportions and sublime comfort sets it apart from others in its class.

Octo Lounge

The Octo Lounge range of sofas and armchairs features an elegant low back design, fine upholstery detailing, relaxed cushions and wooden legs. Octo Lounge is ideal for collaborative and creative spaces in contemporary corporate and hospitality environments.

Soft Seating







Tarry

The luxurious wing lounge chair has a versatile style that is the perfect accompaniment to both modern and vintage interiors, whilst the acoustic properties of the seat's wing panels make the piece ideal for breakout areas and executive lounges, or hotel and hospitality environments.

Tarry Wood

Grainger

Tarry creates a feeling of Grainger is a luxurious family of wingback seclusion in an open space. Designed to facilitate armchairs and matching private discussion or ottoman. Available as quiet contemplation, the a high and low back, intention with Tarry was featuring exquisite upholstery detailing to create a collection of lounge furniture with including piping and a precisely considered deep buttoned back. proportions, the highest level of comfort, superb execution in terms of stool. upholstery detailing and an innovative approach to construction and functionality.

Stirling

Stirling's presence is emphasised by the robust yet elegant floating leg frame. Designed to accompany the Stirling sofa range, this table will suit a wide range of spaces including reception, lounge and breakout areas across leisure, hotel, retail and Now including an elegant side chair, dining chair and office environments.

Characterised by the combination of a soft appearance and feel, with a precise and defined upholstery detail, Oran is a modular sofa system designed to work in both workplace and hospitality environments. The rounded and voluminous interior of the sofa is restrained by a defined seam, which leads the eye with ease around the sofa profile.









Sofas







3. ORA250

Lola

Lola is a seductive, curving

and shapely, yet strong and dependable collection. This soft seating range has been designed as a contemporary, visually lighter alternative to the linear forms typically used in corporate environments. Providing excellent comfort, Lola is perfect for stunning reception areas or for creating relaxing spaces in libraries, lounges or breakout areas.

Open

Open is an elegant and relatively compact contemporary range of soft seating, comprising of a lounge chair with or without a headrest, footstool and a large two seat sofa. The moulded seat shells and cushions with bull nosed edge profile and tailored upholstery, provide great comfort, precise shape and visual slenderness.



4. SLW03

Oran

Characterised by the combination of a soft appearance and feel, with a precise and defined upholstery detail, Oran is a modular sofa system designed to work in both workplace and hospitality environments. The rounded and voluminous interior of the sofa is restrained by a defined seam, which leads the eye with ease around the sofa profile.

Stirling's presence is emphasised by the robust yet elegant floating leg frame. Designed to accompany the Stirling sofa range, this table will suit a wide range of spaces including reception, lounge and breakout areas.

Stirling







Sofas





3. OCTLW02

190

2. OCT03



3. GR4

Octo Lounge

The Octo Lounge range of sofas and armchairs features an elegant low back design, fine upholstery detailing, relaxed cushions and wooden legs.

Octo Lounge is ideal for collaborative and creative group study spaces and breakout environments.

Octo

This elegant low back design incorporates sofas, modular elements, armchairs and benches with a complementary deep edge coffee table. The finesse of Octo's upholstery detailing, generous proportions and sublime comfort sets it apart from others in its class.

Grainger

4. JNX02

Grainger is a luxurious family of wingback armchairs and matching ottoman. Available as a high and low back, featuring exquisite upholstery detailing including piping and a deep buttoned back. Now including an elegant side chair, dining chair and stool.

Jinx Jinx is an organically shaped

soft seating range with an exceptional level of comfort giving a sense of instant familiarity. The form challenges the rectilinear formation we have become so accustomed to, with the soft, fluid lines giving an architectural freedom within a space.

Paver

Allermuir's luxurious soft sofa system Paver has been developed to offer even greater versatility. Designed as a modular family of products, Paver can be configured in numerous ways to create contemporary sofas and soft seating islands. Available in a variety of new fabrics, paired with a striking turned out seam that enhances the range's possibilities.

Fifty Series

With distinct references to mid-century design, Fifty Series offers a classically shaped and proportioned collection of soft seating. The meticulous attention to detail, traditional construction and tailored upholstery deliver a . truly stunning result.





Sofas

Dining & High Tables









Classic

These versatile, simple and elegant tables perform their job incredibly well. That said their simplicity should not be misinterpreted as they are constructed with meticulous attention to detail, stability and quality.

Open

Complementing the Open seating range, the Open collection of occasional tables has a striking polished Aluminium base . with a choice of top shapes. Available in three different heights, they are perfectly suited to meeting, dining and breakout the dining tables suit larger groups and more formal areas in a multitude of environments. settings.













Dining & High Tables







Turo

The bezels of vintage dive watches inspired Turo's slim fluted leg profile, which in turn have been crafted with the same precision. The icosagon shaping of the leg adds a subtle focal point without disrupting the simplicity of its silhouette. Available as square, rectangular and round tables in varying sizes.

Pache

tables. Round, square and soft chamfered rectangular shaped tables are available in a variety of finish options.

4. AXLR1609

The tables' elliptical solid Ash legs can be left clear, stained or colour washed, complemented by a range of accent colours.

Cirque

Pache is a beautiful family of café Cirque tables feature turned out solid ash legs mounted into a Steel sub frame. Available in a variety of top shapes and sizes with a host of top finishes, Cirque tables provide a superbly elegant solution.

Axyl Axyl tables follow the same design typology and constructional values as the rest of the Axyl collection, featuring the distinct frame.

A table for every occasion. Axyl Café & bistro tables are perfect for smaller gatherings while the dining tables suit larger groups and more formal settings.



194

Work Tables







Host

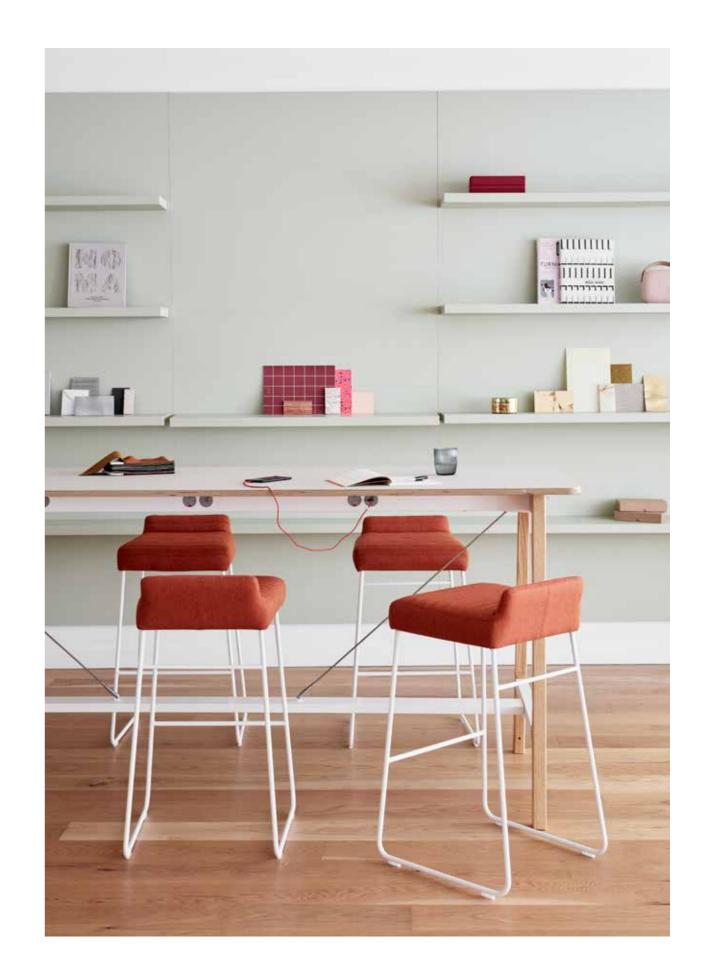
Famiglia

Famiglia's work tables, designed for ad-hoc meetings and touch down spaces, are available in two heights, featuring a soft square top in various sizes. The tables' cast metal base features an innovative tech knit sock which also acts as cable management when used with an integrated power module.

Host is a standalone table for use as a laptop support or work surface and is proportioned accordingly, with a weighted stable base and elegant column. A convenient hand grip to the underside of the edge together with slides under the base plate allows the user to easily glide the table closer.

Silta

Silta is a high table with the provision of power and structural integrity to support a variety of work, meeting and dining functions. The design fuses materials seamlessly to create a product of stature and presence. It creates a location to gather; to work, to dine, to discuss and also the option to charge the plethora of mobile devices we have all come to depend upon.




Tables

Occasional & Low Tables









198

Sunda-1

This range of plectrum shaped occasional tables offers a variety of sizes and heights which can be clustered to create a unique shape. These simple yet elegant tables can be finished in a range of finely textured, mineral coloured powder coated finishes.

Oran

4. A823/6RD

Designed to complement the soft appearance of the modular sofa system, the Oran table collection works well in both workplace and hospitality environments. The range includes a variety of top sizes to choose from, all carried by a minimal powder coated Aluminium frame and cast Aluminium corner leg.

Lola

Famiglia's occasional table recognises how dramatically our office and hospitality landscapes have evolved in recent years. This low level table is as well suited to a hospitality environment as it to a break out zone, or even interspersed within the office as occasional touch down and meeting points.

Famiglia

Lola is a seductive, curving and shapely, yet strong and dependable collection designed as a contemporary, visually lighter alternative to the linear forms typically used in corporate environments. Lola will work equally well in corporate atria, executive lounge areas, airport lounges or informal meeting areas and breakout spaces.









Stirling

Stirling's presence is

yet elegant floating

leg frame. Designed to

accompany the Stirling

sofa range, this table will

and breakout areas across

leisure, hotel, retail and

office environments.

emphasised by the robust

Open

Complementing the Open seating range, the Open collection of occasional tables has a striking polished aluminium base . with a choice of top shapes. Available in three different heights, they are perfectly suited to meeting, dining and breakout areas in a multitude of environments.

Conic

suit a wide range of spaces including reception, lounge

PearsonLloyd's Conic range of low level coffee tables have a beautifully simple polished chrome wire frame. They work effortlessly with the Conic and Open seating ranges, given that they share a common design language.

Occasional & Low Tables

Cirque

Cirque tables feature turned out solid Ash legs mounted into a Steel sub frame. Available in a variety of top shapes and sizes with a host of top finishes, Cirque tables provide a superbly elegant solution.

Pause



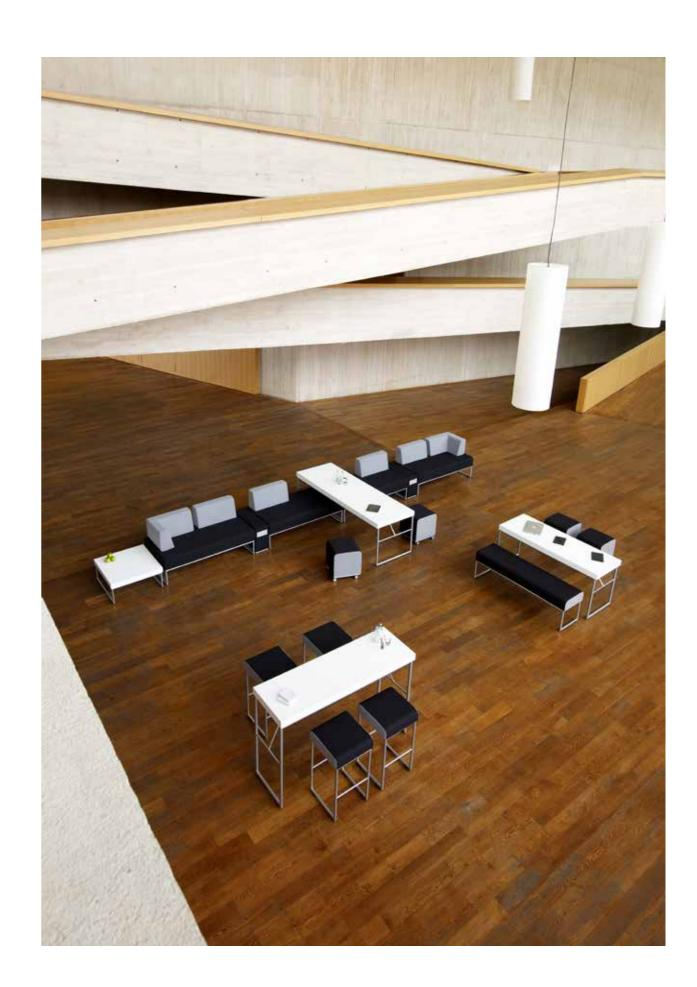
5. PST075





Pause

Pause is a contemporary modular seating system which works as individual pieces or in flexible layouts to create waiting, working or relaxing environments. The range's versatility lends itself to a host of applications across corporate or hospitality environments.





Haven




1. HA102HR

2. HA202HR




Haven

Haven can provide excellent personal privacy, a haven, within a busy world. A place for either quiet contemplation or communication and collaboration amongst an effective team.





Baudot








A domed wall mounted shape to improve acoustics without losing floor space. Available in a combination of three sizes and 24 colours, Baudot Zero Wall diffuses noise by both absorbing and deflecting sound, while adding visual interest to walls.

Baudot Zero

The double-sided domed acoustic panel is the most adaptable and visually striking product within the Baudot range. With height adjustability and a dense concrete base with a small footprint, the Baudot Zero modules can be reconfigured to adapt to changing environments and activities.

Baudot Strings

Baudot Strings provides an attractive alternative solution to screening whilst noticeably improving the acoustics within a space. Constructed from extruded Aluminium poles surrounded by foam and fabric, Strings provide an excellent surface to absorb and diffuse sound waves. With 24 fabric colours and various heights available, interior designers can create an arrangement to fit in any environment.





Torasen[™]

They have multiple product ranges within Torasen's portfolio, each offers its own individual style that complement each other to create an extensive range of collections to choose from. Whatever your project, whatever your style and whatever your need, you'll find the solution within this portfolio.

TO EMPOWER ORGANISATIONS **TO CREATE BRILLIANT WORKING ENVIRONMENTS THROUGH SMARTER DESIGN.**

CONTENTS

Pages 208 - 223

MULTI-PURPOSE SEATING Pages 224 - 231

> SOFT SEATING Pages 232 - 235

Pages 236 - 239

DESKING & TABLES Pages 240 - 247

> **STORAGE** Pages 248 - 253

TASK SEATING

COLLECTIONS



ZEUS

Zeus is a contemporary task seating range, delivering a fresh aesthetic with a stylish mesh back available in a range of colours to suit modern office environments.

The range





No arms **ZU704** - Synchronised mechanism

Height adjustable arms **ZU704HA** - Synchronised mechanism





No arms with headrest **ZU714** - Synchronised mechanism

Height adjustable arms with headrest **ZU714HA** - Synchronised mechanism







Fold down arms **ZU704FDA** - Synchronised mechanism



Fold down arms with headrest **ZU714FDA** - Synchronised mechanism

METEOR

With a contemporary angular appearance, **Meteor** is a stylish new addition to our seating portfolio, designed for all day comfort.

Meteor is a hardworking, versatile task chair delivering simple functionality with multiple mechanism and arm options available.



The range



No arms **M300** - Standard mechanism



Height adjustable arms M300HA - Standard mechanism



Fold down arms M300FDA - Standard mechanism

METEOR MESH

Guaranteed to provide a contemporary feel to any office environment, Meteor Mesh delivers the same high performance as the Meteor range.

The addition of a breathable mesh back, available in a variety of colour choices, creates a clean and modern styling that enables users to stay comfortable throughout the day and discourages fatigue.

The range





No arms **M500** - Standard mechanism

Height adjustable arms M500HA - Standard mechanism





Fold down arms **M500FDA** - Standard mechanism

MERCURY

Mercury operator chairs feature a contoured seat and backrest. Their comprehensive suite of functional controls and options provide comfort and support during prolonged periods of seated work.



The range





No arms Medium back **M20** - Standard mechanism

No arms High back **M60** - Standard mechanism



Fixed arms Medium back **M20A** - Standard mechanism



Fixed arms High back **M60A** - Standard mechanism



Height adjustable arms Medium back **M20HA** - Standard mechanism



Height adjustable arms High back M60HA - Standard mechanism



Draughtsman chair Medium back **M20D** - Standard mechanism

MERCURY MESH

The addition of a stylish, height adjustable mesh back to our successful Mercury family gives a modern, fresh aesthetic to the range.

Mercury Mesh is available as a task chair and cantilever visitor chair, both with a choice of arms, mechanisms and frame finishes.

The range





No arms M100 - Standard mechanism

Fixed arms **M100A** - Standard mechanism





Visitors Chair **M100V** - No Arms

Visitors Chair M100VA - Fixed Arms

COMPENDIUM





Height adjustable arms M100HA - Standard mechanism

MERCURY XL

Mercury XL task chairs are built with contoured seats and backrests to provide high levels of comfort and support during prolonged seated periods. Mercury XL is easy to adjust and includes a one touch back height adjustment and options including backrest heights, tilt actions and arm options.



The range



No arms High back, larger seat width **M60XL** - Standard mechanism



Fixed arms High back, larger seat width **M60XLA** - Standard mechanism

Height adjustable arms High back, larger seat width **M60XLHA** - Standard mechanism

OPUS XTRA

Opus Xtra task chair range offers contoured seat and back cushions to provide excellent ergonomic comfort. Opus Xtra features seat depth adjustment and adjustable lumbar support, synchronised tilt action with a multi-position back lock, and the option of fully adjustable fold down arms that allows easy access to the workstation.

The range





No arms High back, larger seat width **0X81** - Synchronised mechanism

Height adjustable arms High back, larger seat width OX81HA - Synchronised mechanism





Fold down arms High back, larger seat width **0X81FDA** - Synchronised mechanism

Task Seating

PLUTO

Pluto offers a clean linear aesthetic and user friendly adjustments to provide the optimum blend of style and functionality required for the office environment.

The fully upholstered task seating range provides a host of options to choose from including a choice of back height, two arm options and a seat slide to ensure a comfortable sit throughout the working day.



The range





No arms Medium back **PT30** - Standard mechanism

No arms High back **PT70** - Standard mechanism



Height adjustable arms Medium back **PT30HA** - Standard mechanism

Ļ

Height adjustable arms High back **PT70HA** - Standard mechanism



Fixed arms Medium back **PT30A** - Standard mechanism



Draughtsman chair Medium back **PT30D** - Standard mechanism



Fixed arms High back **PT70A** - Standard mechanism

PLUTO PLUS

Pluto Plus is designed to deal with demanding work environments. A fully synchronised mechanism allows the seat to be frequently and easily reconfigured without compromising comfort.

Available with tilt action and arm options, Pluto Plus can be tailored to meet your exact requirements.

The range





No arms High back **PP80** - Synchronised mechanism Height adjustable arms High back **PP80HA** - Synchronised mechanism



COMPENDIUM





Fold down arms High back **PP80FDA** - Synchronised mechanism

SOMETHING FOR EVERY BODY.





90Series

100Series



100Series



Headrest The addition of an adjustable headrest supports the user in reclined positions, relieving stress within the neck muscles.



Fold Down Arms Fully adjustable fold down arms allow easy access to the workstation.



Inflatable Lumbar & Thorax By using the pneumatic pump the lumbar or thorax can be inflated or deflated as required.



Seat Slide A sliding seat adapts to different thigh lengths, allowing the user to optimise their own comfort and support.



AirTech Seat Board



200Series

300Series





A push of the button allows air to flow through the two way valve; this enables the seat to move as you move and moulds to your natural shape.

ORTHOPAEDICA

90Series

The **90Series** is the original model of Orthopaedica, built with a contoured seat and backrest; it provides high levels of support during prolonged sitting periods. Orthopaedica can be further enhanced with the addition of optional features including: seat depth adjustment, inflatable lumbar and thoracic supports and a choice of arm options.



The range



No arms **OC97** - Independent mechanism



Height adjustable arms **OC97HA** - Independent mechanism



Fold down arms OC97FDA - Independent mechanism

ORTHOPAEDICA

100Series

The Orthopaedica 100Series

offers a wider back for a more encompassing sit. The upholstered outer back creates a softer aesthetic and can be specified in two-tone fabric to create a unique look.

The range





No arms **OC107** - Independent mechanism

Height adjustable arms **OC107HA** - Independent mechanism





No arms 0C117 - Independent mechanism Height adjustable arms OC117HA - Independent mechanism

COMPENDIUM





Fold down arms **OC107FDA** - Independent mechanism



Fold down arms OC117FDA - Independent mechanism

ORTHOPAEDICA

200Series

Every individual is unique in their proportions, which is why we developed a range of back heights within the Orthopaedica range. The mid back variation is built with a laminated core; the 200Series is available with an upholstered outer and inner back.



The range



No arms **0C207** - Independent mechanism





Height adjustable arms OC207HA - Independent mechanism Fold down arms OC207FDA - Independent mechanism

ORTHOPAEDICA

300Series

The expansion of the Orthopaedica range has led to the creation of the ultra high back, to offer the ultimate in support and comfort. Developed with a laminated core structure for additional strength, the **300Series** features a fully upholstered back.

The range





No arms **0C307** - Independent mechanism

Height adjustable arms OC307HA - Independent mechanism





Fold down arms OC307FDA - Independent mechanism



MINDY

Mindy is a range of simple and functional multi-purpose seating. Minimal in design the collection shares an identical shell structure with the option of an upholstered seat pad.

Mindy can be tailored to almost any space thanks to the variety of base and finish options available.

The range





Side chair 4 Leg frame **MY10** - Non-upholstered Plastic

Side chair Wire frame **MY20** - Non-upholstered Plastic











Side chair 5 Star base **MY50** - Non-upholstered Plastic







Side chair 4 Star base **MY30** Non-upholstered Plastic



Side chair Pyramid base **MY40** - Non-upholstered Plastic

KYOS

Kyos epitomises the concept that good design does not mean a high cost. With a breathable back and different frame options Kyos is a universal multi-purpose seating range.

Kyos chairs can be stacked up to four high and a trolley can be provided for easy transportation, an optional writing tablet and linking device makes Kyos suitable for educational requirements, conference and meeting rooms.



The range





4 Leg frame No arms KS2 - Plastic back, upholstered seat

4 Leg frame With arms **KS2A** - Plastic back, upholstered seat

Cantilever No arms **KS5** - Plastic back, upholstered seat

Cantilever With arms **KS5A** - Plastic back, upholstered seat







4 Leg frame With arms **KS3A** - Fully upholstered



Cantilever No arms **KS6** - Fully upholstered



Cantilever With arms KS6A - Fully upholstered

KYOS MESH

Kyos Mesh is a refreshing new addition to the Kyos range. Developed with a collection of breathable mesh back colour options to choose from, two frame options and, available with or without arms.

Kyos Mesh is a versatile chair that can be customised to suit a variety of environments including educational, meeting and hospitality areas.

The range





4 Leg frame No arms KM8 - Upholstered seat 4 Leg frame With arms **KM8A** - Upholstered seat





Cantilever frame No arms **KM10** - Upholstered seat



Cantilever frame With arms **KM10A** - Upholstered seat

PILA

Pila is a versatile range of multi-purpose seating with strong design features, comprising both lightweight practicality and functional simplicity that will fit with confidence into any environment.

The writing tablet and linking options make Pila entirely suitable for learning requirements, conference and meeting rooms. Pila can be stacked up to 4 high meaning easy transportation and storage.



The range

4 Leg frame

No arms **PL1** - Plastic back & seat





4 Leg frame With arms **PL1A** - Plastic back & seat





4 Leg frame No arms PL3 - Wood back & seat

4 Leg frame With arms PL3A - Wood back & seat



No arms PL2 - Plastic back & upholstered seat





4 Leg frame No arms **PL4** - Wood back & upholstered seat 4 Leg frame PL4A - Wood back & upholstered seat



Upholstered

Pila Beam is a versatile seating system with strong design features, comprising of functional simplicity that will fit with confidence into any corporate or public waiting areas, healthcare or learning environments.

Pila Beam is built with a four leg frame and can be customised in a range seating configurations with or without arms and an option of floor fixing legs.

The range



2 Unit seat **PLU-SS** - No arms **PLU-ASSA** - With arms



4 Unit seat PLU-SSSS - 4 unit seat PLU-ASSSSA - With arms

228





3 Unit seat **PLU-SSS** - No arms **PLU-ASSSA** - With arms



COOPER

Cooper is the latest addition to the Torasen multi-purpose seating portfolio. With more time being spent away from the traditional desk, the demand for light work seating has increased.

Cooper provides diversity, without compromising cost, performance or build. It is designed with contoured upholstery and curved lines for added comfort.

The range





Light work chair **CP50** - No arms

Light work chair **CP50A** - With arms



HERBIE

Herbie is a perfect style statement for reception, working environment or breakout area.

Herbie is available with a choice of frames. The sculptured seat and back offers support and comfort.



The range





Lounge chair **HRB10** - Wire frame

Lounge chair **HRB20** - Solid Ash 4 leg frame

Lounge chair **HRB30** - 4 Star base

Lounge chair **HRB40** - Pyramid base

HERBIE

Herbie is a perfect style statement for reception, working environment or breakout area.

Herbie is available with a choice of frames. The sculptured seat and back offers support and comfort.

The range



2 Seat sofa **HRB60** - Wire frame

2 Seat sofa **HRB70** - 4 Leg solid Ash frame





Low stool **HRB80** - 4 Star base

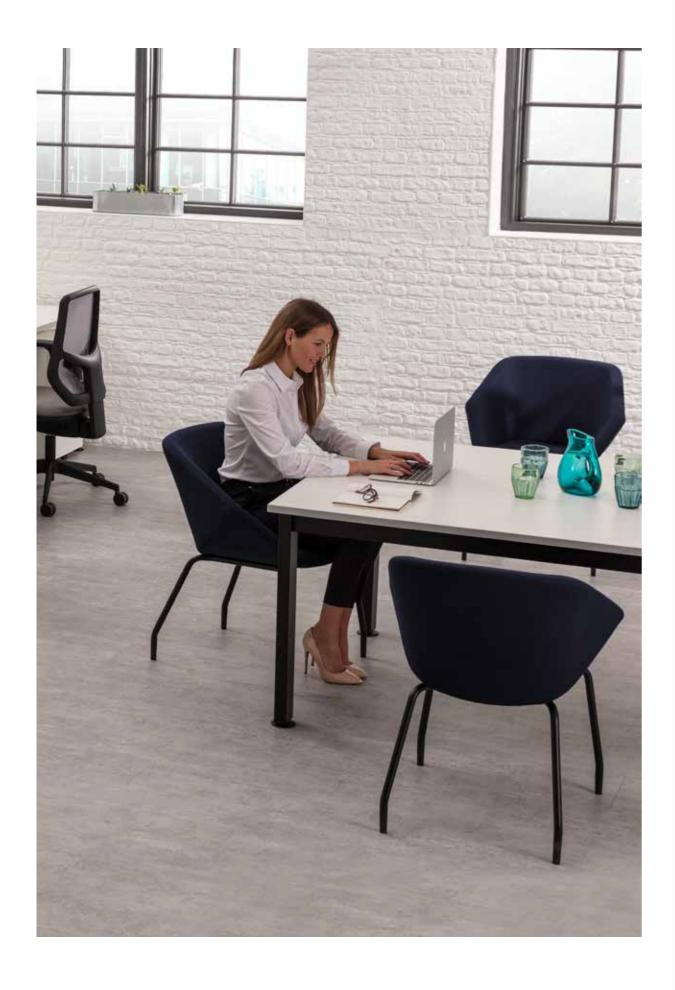
Low stool **HRB90** - Pyramid base



233







CLARA

Clara is a stylish mid lounge chair designed to provide comfort and style for contemporary cafe, corporate and breakout areas. Clara offers a choice of frame to suit any environment.

The range





Side chair **CLR10** - 4 Leg frame

Side chair **CLR20** - 4 Leg frame on castors





Side chair **CLR50** - 5 Star base

Side chair **CLR60** - Solid Beech 4 leg frame







Side chair **CLR30** - 4 Star base



Side chair **CLR40** - Pyramid base

WORKING TOGETHER

The workplace is evolving in the way The Elegance booth creates a people work and the technology that we work with. Elegance bridges people to work, collaborate and the gaps with the demands of the breakaway from the formal desk workplace creating a space within space. a space.

unique and comfortable place for

Easily installed in to any environment, the high back structure creates an acoustic barrier that can help eliminate distractions from the surrounding areas, for an uninterrupted work space.





ELEGANCE

The simple crisp styling of the high back **Elegance** sofa group has been developed to respond to the growing demand for this type of seating in the workplace.

The range





Single seat ELG01

Double seat ELG02





Two seat booth ELG12

Four seat booth **ELG14**







Three seat ELG03





FOCUS BOOTH

The open office has delivered many benefits; however there is a need for privacy within the workplace environment. Focus Booths provide a defined space for individual focused work and spaces for team collaboration.

The space efficient geometric design also enhances the acoustic performance of the product.

The range





One person booth **FCB01**

Two person booth **FCB02**





Light work chair **CP50** - No arms

Light work chair **CP50A** - With arms







Three person booth **FCB03**



FREEWAY

In-line and bench



1 person desk - Standalone MFC Desk FBCS16-1 Cable Basket FBBA16 Cable Spine FBCCM

Fabric ScreensFBFU16Monitor ArmMON1 Pedestal CONMP



2 person desk - In-line MFC Desk FBCS16-2 Cable Basket FBBA16 Cable Spine FBCCM

Fabric Screens FBFU16 Monitor Arm MON1 Pedestal

CONMP



3 person desk - In-line

MFC Desk	FBCS16-3	Fabric Screens	FBFU16
Cable Basket	FBBA16	Monitor Arm	MON1
Cable Spine	FBCCM	Pedestal	CONMP



2 person bench - Back to back MFC Desk FBCD16-2 Cable Basket FBDBA16 Cable Spine

FBCCM

Fabric ScreensFBFU16Monitor ArmMON1 Pedestal

CONMP



4 person bench - Back to back MFC Desk FBCD16-4 Cable Basket FBDBA16 Cable Spine FBCCM

Fabric Screens FBFU16 Monitor Arm Pedestal

MON1 CONMP



6 person bench - Back to back

MFC Desk Cable Basket FBDBA16 Cable Spine

FBCD16-6 FBCCM

Fabric Screens FBFU16 Monitor Arm Pedestal

MON1 CONMP



FREEWAY

Electric Height adjustable in-line and bench



MFC Desk Cable Tray Cable Riser Fabric Screens Monitor Arm Pedestal

FBUS0416 MON1 CONMP



FBAVCM

2 person desk - In-li	ne		
MFC Desk	FBAE1608	Fabric Screens	FBUS0416
Cable Tray	FBACT16	Monitor Arm	MON1
Cable Riser	FBAVCM	Pedestal	CONMP
Inline desk divider	ERAEDI INK		



FBUS0416
MON1
CONMP

MFC Desk Cable Tray Cable Riser

FBAEB1616 FBACT16 FBABVCM

Fabric Screens Monitor Arm Pedestal

FBUSHA0616 MON1 CONMP



4 person bench - Back to back

MFC Desk Cable Tray Cable Riser Inline desk divider FBAEBLINK

FBAEB1616 FBACT16 FBABVCM

Monitor Arm Pedestal

Fabric Screens FBUSHA0616 MON1 CONMP



6 person bench - Back to back

MFC Desk Cable Tray Cable Riser Inline desk divider FBAEBLINK

FBAEB1616 FBACT16 FBABVCM

Fabric Screens Monitor Arm Pedestal

FBUSHA0616 MON1 CONMP



FREEWAY Tables 800 depth table
FB1208MT 1200mm W FB1408MT 1400mm W FB1608MT 1600mm W FB1808MT 1800mm W 1650 depth table FB1216MT 1200mm W FB1416MT 1400mm W
 FB1616MT
 1400mm W

 FB1816MT
 1800mm W

1650 depth table FB2416MT 2400mm W FB2816MT 2800mm W FB3216MT 3200mm W FB3616MT 3600mm W

COMPENDIUM



ASPEN



MFC Desk AS16 Fabric Screens S160

Monitor Arm MON1 CONMP Pedestal



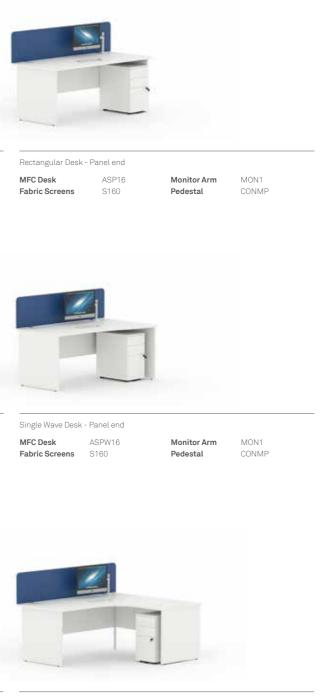
Single Wave Desk - Cantilever MFC Desk ASSW16 Fabric Screens S160

MFC Desk

Monitor Arm MON1 Pedestal CONMP



Radial Desk - Cantilever ASRS16 Monitor Arm MON1 Fabric Screens S160 CONMP Pedestal



Radial Desk - Panel end

MFC Desk Fabric Screens

ASPRS16 S160

Monitor Arm Pedestal

MON1 CONMP



OPEN STORAGE



Bookcase ASBC8 - 1 Shelf supplied

Bookcase ASSU16 - 3 Shelves supplied





Double door cupboard ASDR7 - No shelf supplied

Double door cupboard ASDR16 - 1 Shelf supplied



Side opening tambour ASST7 - No shelf supplied

Side opening tambour ASST16 - 1 Shelf supplied





Bookcase **ASSU20** - 4 Shelves supplied

Double door cupboard ASDR20 - 1 Shelf supplied



Side opening tambour ASST20 - 1 Shelf supplied



PEDESTALS





Mobile pedestal CONMP - 430W x 575D x 631H

Mobile pedestal **ASMP2** - 430W x 575D x 565H





Desk high pedestal **CONDH6** - 430W x 600D x 730H

Desk high pedestal **CONDH8** - 430W x 800D x 730H





Tall steel mobile **METMP** - 391W x 565D x 305H


Narrow steel mobile **METNP** -310W x 565D x 563H





Mobile pedestal **ASMP3** - 430W x 575D x 565H





UNIVERSAL UNITS



Open corner unit **CS6** - 600W x 600D x 730H

Tambour corner unit **CST8** - 800W x 800D x 730H





Filing cabinet **2DFC** - 474W x 600D x 730H

Filing cabinet **4DFC** - 474W x 600D x 1365H





Side filer **SF10** - 1000W × 500D × 730H

Pedestal storage top PCT8 - 430W x 800D x 425H *Does not include pedestal. To be used with **CONDH8** or **DH8** only.








Desk high pedestal **CONDH8** - 430W x 800D x 730H

GREAT

LASTS FOREVER

We believe in design that improves the lives of our customers.

Design with a purpose.





MINISTRY OF FURNITURE

Ministry House Brunel Park Brunel Way Baglan Energy Park Neath SA11 2FP

T: 01639812382 F: 01639812597 E: sales@ministryoffurniture.com